Student Satisfaction SurveyFirst Half and Second Half – 2022-23

First Half

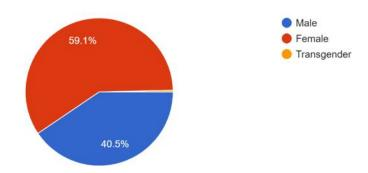
Out of 842 students learning in this institution,264 students responded to the questionnaire about SSS. They responded for the first times. According to the responses,

- → More than 87 % say that about 70% syllabus was covered in the class.
- 491% students are satisfied about teacher's preparation for the classes.
- → Above 85% students are satisfied about the internal evaluation practice as a fair practice.
- → Almost 89 % student says teaching and mentoring system is significant and very well.
- ♣ Almost 90 % student says teachers usually inform CO's, PO's and PSO's.
- → Almost 86% students are agreed that institution makes efforts to engage students in the monitoring, review and continuous quality improvement of TL process
- ♣ Above 79% students says more than 70% use ICT tools for teaching.
- ♣ Above 89% students are agreed with the 'overall quality of teaching learning process is very good'.
- → Almost 89% students agree that teachers supports them to participate in extracurricular activities and to inculcate soft skills, life skills and employ ability.

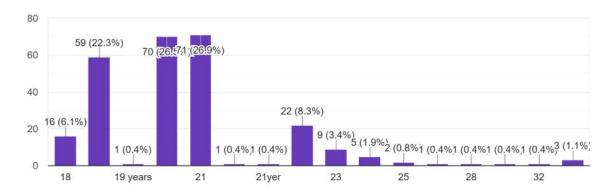
Accreditation Council (NAAC) Learning and Evaluation Student Satisfaction Survey on Teaching Learning Process.

First Half

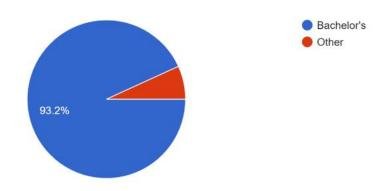
Gender



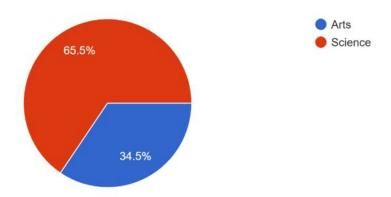
Age 264 responses



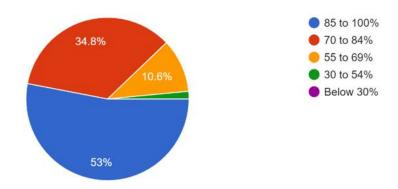
What degree program are you pursuing? 264 responses



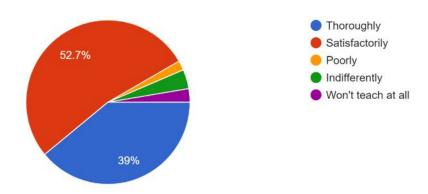
What subject area are you currently pursuing? 264 responses



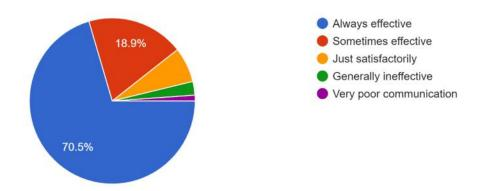
1) How much of the syllabus was covered in the class? 264 responses



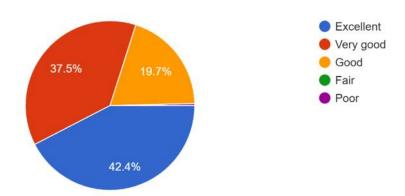
2) How well did the teachers prepare for the classes? 264 responses



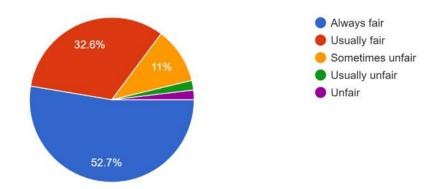
3) How well were the teachers able to communicate? 264 responses



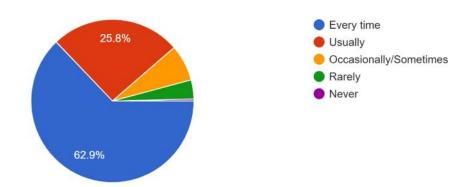
4) The teacher's approach to teaching can best be described as ²⁶⁴ responses



5) Fairness of the internal evaluation process by the teachers. ²⁶⁴ responses

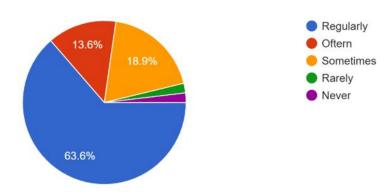


6) Was your performance in assignments discussed with you? 264 responses

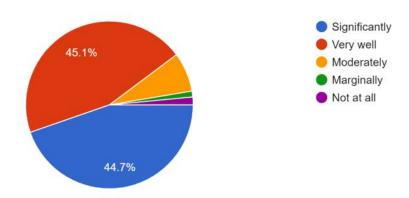


7) The Institute takes active interest in promoting internship, student exchange, field visit opportunities for students.

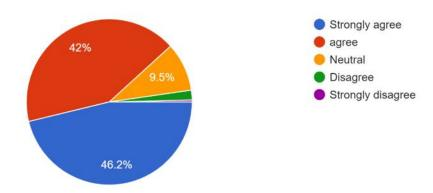
264 responses



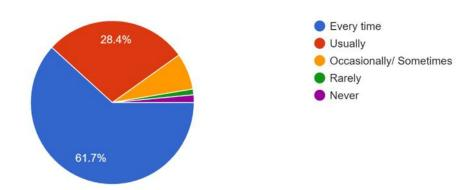
8) The teaching and mentoring process in your institution facilitates you in cognitive, social and emotional growth.



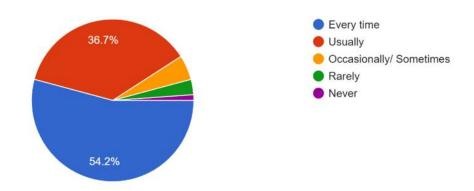
9) The institution provides multiple opportunities to learn and grow. ²⁶⁴ responses



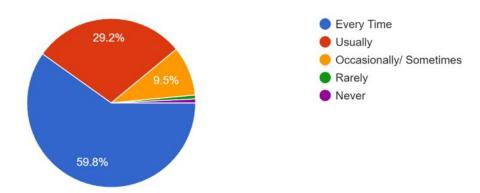
10) Teachers inform you about your expected competencies, course outcomes and programme outcomes.



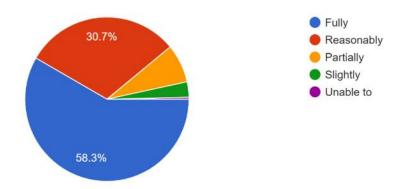
11) Your Mentor does a necessary follow-up with an assigned task to you. ²⁶⁴ responses



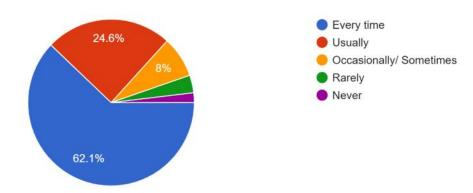
12) The teachers illustrate the concepts through examples and application. ²⁶⁴ responses



13) The teachers identify your strengths and encourage you with providing right level of challenges. ²⁶⁴ responses

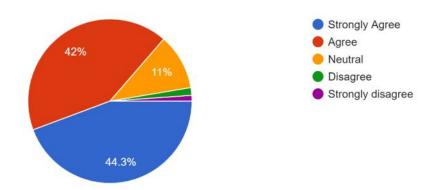


14) Teachers are able to identify your weaknesses and help you to overcome them. ²⁶⁴ responses



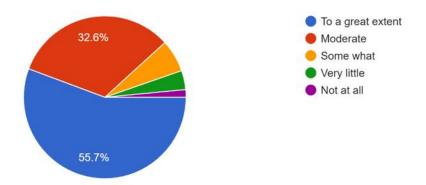
15) The institution makes efforts to engage students in the monitoring, review and continuous quality improvement of the teaching learning process.

264 responses

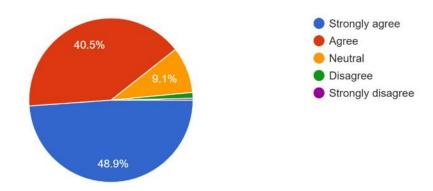


16) The institute/ teachers use student centric methods, such as experiential learning, participative learning and problem solving methodologies for enhancing learning experiences.

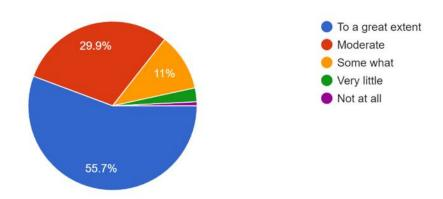
264 responses



17) Teachers encourage you to participate in extracurricular activities. ²⁶⁴ responses

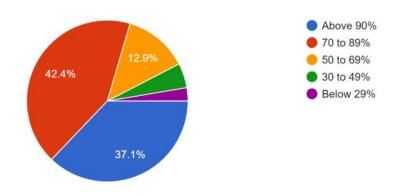


18) Efforts are made by the institute/ teachers to inculcate soft skills, life skills and employability skills to make you ready for the world of work.

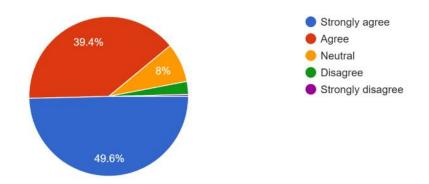


19) What percentage of teachers use ICT tools such as LCD projector, Multimedia etc.. while teaching.

264 responses



20) The overall quality of teaching-learning process in your institute is very good. ²⁶⁴ responses



21) Give three observation/ suggestions to improve the overall teaching-learning experience in your institution158 responses

No

Very good

Good

No comment

Good

Excellent

Very good

No suggestions

Excellent

Yes

Very well

Second Half

Out of 842 students learning in this institution, 334 students responded to the questionnaire about SSS of which 31.1% from Arts faculty and 68.9% from Science faculty. They responded for the first times. According to the responses,

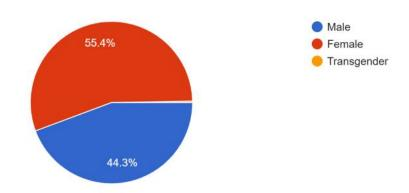
- ♣ More than 92 % say that about 70% syllabus was covered in the class.
- ♣ Above 87% students says teachers are able to communicate always effectively with them.
- ♣ Above 57% students are fully agree with identifying and providing right level of challenges by teachers in our institution.
- ♣ Above 56% students are agree to grate extend about use of student centric methods, such experimental learning, participative learning and problem solving methodologies.
- ♣ Above 87% students are encourage to participate in Extra-curricular activities by our teachers.
- ♣ Above 82% students says more than 70% use ICT tools for teaching.
- ♣ Above 90% students are agreed with the 'overall quality of teaching learning process is very good'.

Accreditation Council (NAAC) Learning and Evaluation Student Satisfaction Survey on Teaching Learning Process.

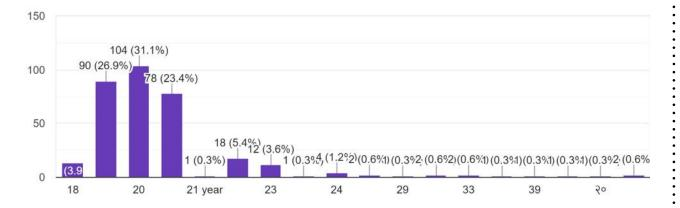
For Second half

Gender

334 responses

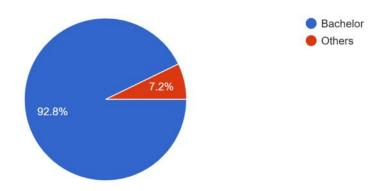


Age 334 responses

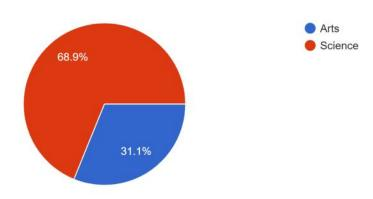


What degree program are you pursuing?

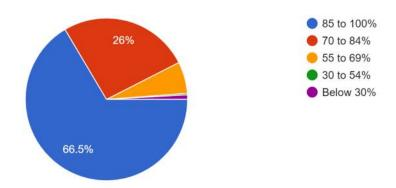
334 responses



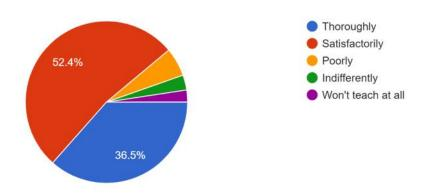
What subject area are you currently pursuing?



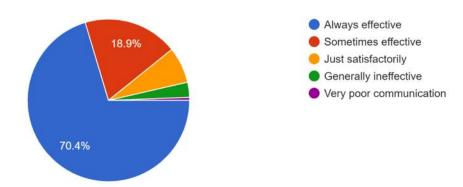
1) How much of the syllabus was covered in the class? 334 responses



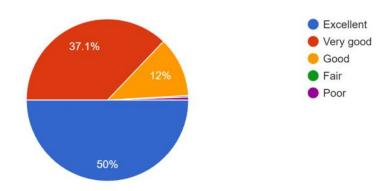
2) How well did the teachers prepare for the classes? 334 responses



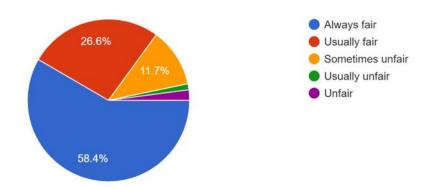
3) How well were the teachers able to communicate? 334 responses



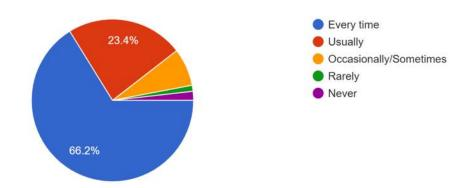
4) The teacher's approach to teaching can best be described as $^{\rm 334\,responses}$



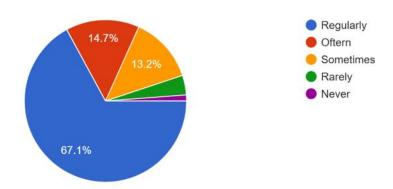
5) Fairness of the internal evaluation process by the teachers. 334 responses



6) Was your performance in assignments discussed with you? 334 responses

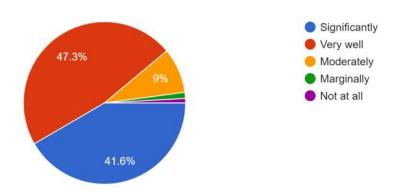


7) The Institute takes active interest in promoting internship, student exchange, field visit opportunities for students.

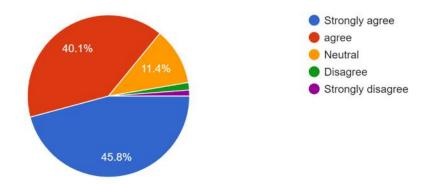


8) The teaching and mentoring process in your institution facilitates you in cognitive, social and emotional growth.

334 responses

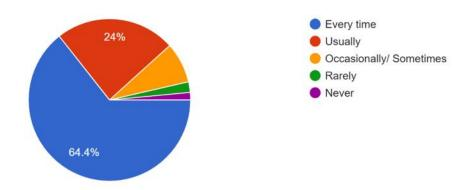


9) The institution provides multiple opportunities to learn and grow. 334 responses

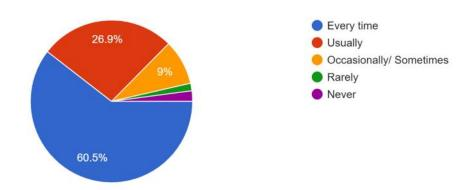


10) Teachers inform you about your expected competencies, course outcomes and programme outcomes.

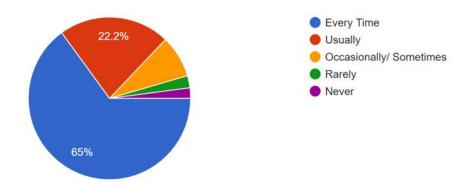
334 responses



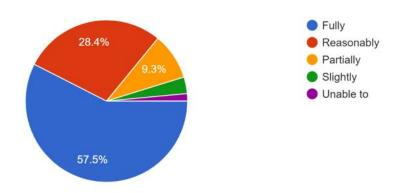
11) Your Mentor does a necessary follow-up with an assigned task to you.



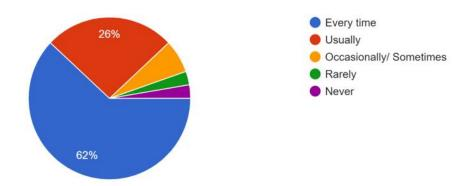
12) The teachers illustrate the concepts through examples and application. 334 responses



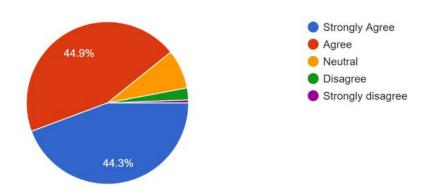
13) The teachers identify your strengths and encourage you with providing right level of challenges. 334 responses



14) Teachers are able to identify your weaknesses and help you to overcome them. 334 responses

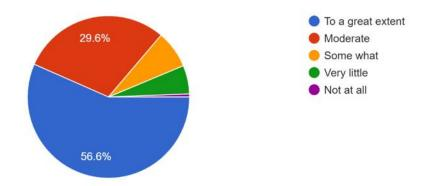


15) The institution makes efforts to engage students in the monitoring, review and continuous quality improvement of the teaching learning process.

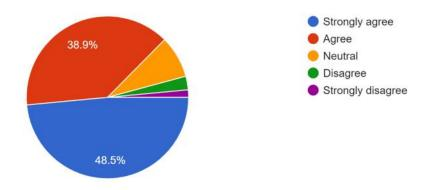


16) The institute/ teachers use student centric methods, such as experiential learning, participative learning and problem solving methodologies for enhancing learning experiences.

334 responses

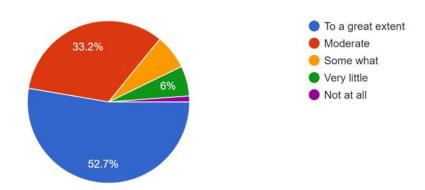


17) Teachers encourage you to participate in extracurricular activities.

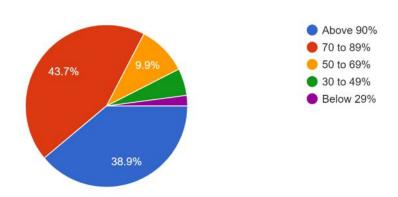


18) Efforts are made by the institute/ teachers to inculcate soft skills, life skills and employability skills to make you ready for the world of work.

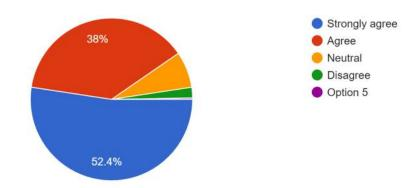
334 responses



19) What percentage of teachers use ICT tools such as LCD projector, Multimedia etc.. while teaching.



20) The overall quality of teaching-learning process in your institute is very good. 334 responses



21) Give three observation/ suggestions to improve the overall teaching-learning experience in your institution

334 responses

Good

Very good

Good

No

Very good

Yes

Excellent

None

No suggestions